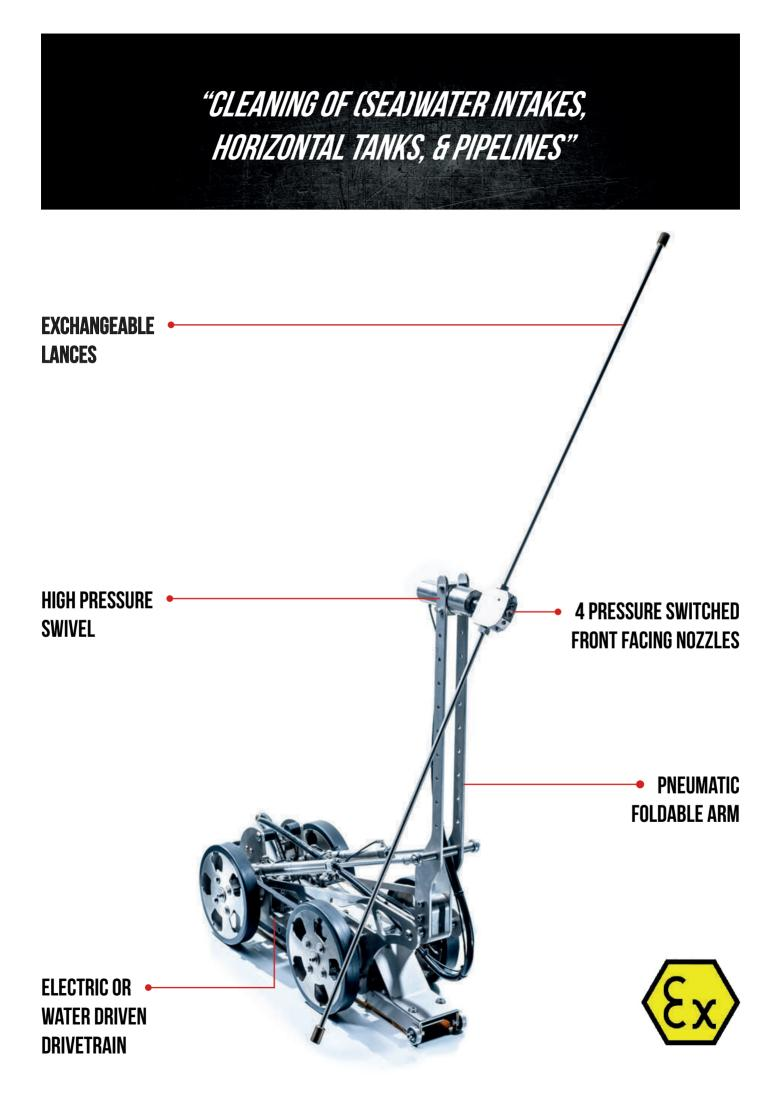


# INDUSTRIAL Robotics





# LARGE DIAMETER **PIPE & TANK CLEANING**




SCAN FOR VIDEO

### TWK300 1000 - 3000MM (40-120")

The TWK300 tank cleaning robot has a pneumatic foldable arm to fit 400mm (16") manholes, and exchangeable lances for intense cleaning, close to the surface of 1000 to 3000 mm (40 – 120") tanks and pipes.

3

The TWK300 is available with water hydraulic drives to comply with Atex Zone 0 or with powerful electric drives to reach very far inside large diameter pipelines or seawater intakes!



DEBRIS REMOVAL ADAPTER



FORWARD FACING NOZZLES

#### **SPECIFICATIONS**

- Scope of use : 1000 - 3000mm (40-120")
  - Min. access diameter: 400mm (15,7")
- Drive

- : Electric
- Max. pressure
- : Water hydraulic (ATEX) : 500bar (7,250psi) (ATEX)
- : 3000 bar (40,300psi)
- : 21GPM (80LPM)
- Max. flow Max. rotation
- Max. temperature
- Weight
- Dimensions
- : 1000 RPM
- : 90°C (194°F)
- : 45kg (99lbs)
- :850x350x400mm (33.5x14x 16")

#### **FEATURES**

- Exchangeable lances for intense cleaning close to the surface
- Pressure switched forward-facing nozzles for cleaning tank heads
- Pneumatic foldable arm to fit 400mm (16") access points
- Water hydraulic driven

#### **OPTIONS**

- Camera module(s)
- Adapter for vacuum debris removal
- Hot water compatibility
- Certified Atex explosion Zone 1 or Zone 0

# *"THE R600 INDUSTRIAL CLEANING ROBOT IS COMPATIBLE WITH THE SAME CONTROL UNIT AND CABLE REEL AS THE SEWER ROBOTS"*

4




#### **REAR VIEW CAMERA**

Rear view camera and convenient connections for power- and job-specific supplies to minimize setup times.

#### **POWERFUL DRIVE**

The powerful R600 can be equipped with either 2 or 4 driving motors that provide 150 or 300 KG towing capacity to take a heavy load or reach far inside pipelines or tanks.




#### DURABLE & MODULAR BASE

The modular base platform is made off durable stainless steel and adjustable in length and width to adjust to various applications.

#### FULLY CUSTOMIZABLE

The R600's programmable outputs allow easy customization for specialty jobs. Add auxiliary cameras and lighting, additional sensors and electronic- or pneumatic driven movements.

-Or- a completely custom tool can be developed for your specific application.



#### **MULTI-PURPOSE**

Various job-specific modules can be easily exchanged to adapt the robot for different applications via its twist-and-lock mechanism.

#### HYDRO-PNEUMATIC ACTUATOR

The R600 has a powerful linear actuator to raise the boom, cleaning arm or dome.

This actuator is operated with compressed air and features an enclosed hydraulic circuit to combine strength and precision.



•

# *"PROGRAMMABLE OUTPUTS ALLOW EASY CUSTOMIZATION FOR SPECIALTY JOBS"*

6

## **APPLICATIONS**

- **-** SURFACE PREPARATION & REMOVAL OF MARKINGS OR STRIPING
- VACUUM EXCAVATION & SLUDGE OR BULK WASTE REMOVAL
- LARGE DIAMETER PIPE & TANK CLEANING
- COLD CUTTING & (ULTRA) HIGH PRESSURE JETTING
- YOUR CUSTOM APPLICATION

3

10

10

60

# TRACKED INDUSTRIAL CLEANING ROBOT

7

### **R600** >500MM (>20")

The R600 is a powerful and multi-functional modular robot crawler that can be used with various job-specific modules for heavy-duty industrial applications.

The R600 is compatible and easy exchangeable with the SEWER ROBOTICS mobile cable reel and control unit for a very small footprint or can be used in combination with a special purpose vehicle installed system.





VAC600

#### **SPECIFICATIONS**

- Scope of use Cameras
- Lighting Speed Traction Force

Weight Dimensions

- : >500MM (>20") : Forward facing : Rear view
- : Intensity adjustable LEDs : 3 – 10kmh (1.9–6.2mph) : 250kg (550lbs) 2 motors : 500kg (1100lbs) 4 motors
- : 110kg (243lbs) : 900x420x300mm (35.4x16.5x11.8")

#### **FEATURES**

- Easy exchangeable job-specific modules
- Heavy-duty stainless steel
- Wide angle color camera with Sapphire protection lens
- Adjustable length and width
- Single, lightweight, hybrid cable
- Programmable outputs for customization

#### **OPTIONS**

- Additional sensors
- Auxiliary cameras and lighting
- Electronic- or pneumatic driven features
- Customization and development of jobspecific modules

- **COMPATIBLE MODULES**
- VAC600 Vacuum Excavation & Sludge removal
- SC600DVAC Dual Surface Cleaner with Vacuum
- TWK600 Large diameter pipe and tank cleaning
- WJ600 Precision Water Jet Cutting
- Your custom module



 WWW.PRO-JETTING.COM
INFO@PRO-JETTING.COM
+31 (0) 174 - 289 475
ABC-WESTLAND 197 2685 DB, POELDIJK, THE NETHERLANDS

YOUR PRO-JETTING DISTRIBUTOR: